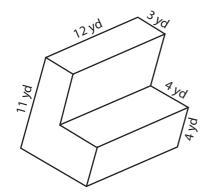
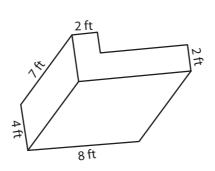
Surface Area - Solid Figures

Find the surface area of each solid figure.

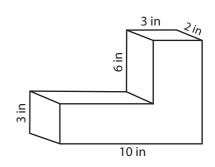
1)



2)



3)

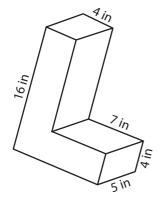


Surface Area = _____

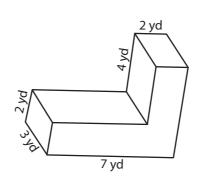
Surface Area = _____

Surface Area = _____

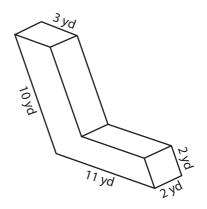
4)



5)



6)

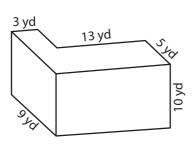


Surface Area = _____

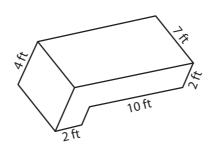
Surface Area =

Surface Area =

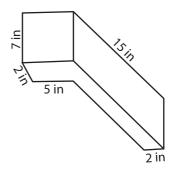
7)



8)



9)



Surface Area = _____

Surface Area = _____

Surface Area = _____

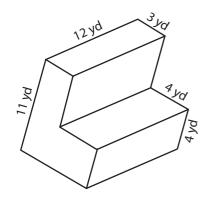
Name : _____

ig(Surface Area - Solid Figures ig)

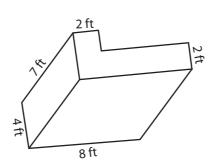
Integers: ES1

Find the surface area of each solid figure.

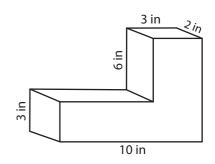
1)



2)

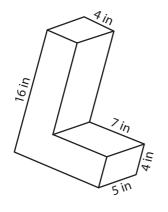


3)

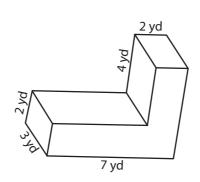


Surface Area = _____ Surface Area = _____ Surface Area = _____ Surface Area = _____ 172 in²

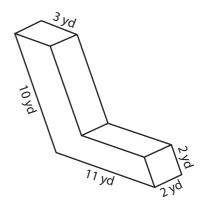
4)



5)



6)

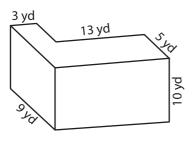


Surface Area = 454 in²

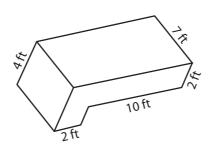
Surface Area = 122 yd²

Surface Area = 176 yd²

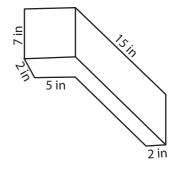
7)



8)



9)



Surface Area = 684 yd² Surface Area = 280 ft² Surface Area = 388 in²